
the address in making



PASSION AT WORK

www.internationalcity.in

passion at work




Mr. P N C Menon founded Sobha Developers Ltd. in 1995 with a mandate to "transform the way people perceive quality".

He is known for his rare skills to create best-in-class interiors and construction since 1977.

The legacy includes monarchial palaces, presidential suites, hotels, villas and over 120 prestigious international projects.



the legacy



Sobha Developers is a quality and delivery focused organization with proven credentials of having delivered more than 54 million sq. ft.; 83 residential projects and 224 contractual projects across 22 cities in India.

It is a listed organization, admired for its ethical and accountable practices.

It's in-house training & development initiative, the Sobha Academy, produces highly skilled technicians and reflects upon it's pursuit of excellence.

Sobha creates life spaces no less than a work of art with its internationally experienced workforce which adheres to superior German quality benchmarks.



www.internatio

PASSION AT WORK

creating spaces, no less than a work of art

Some Name of Concession, on Street of Street

TI

Thickey



work spaces



nfosys, Bangalore



Infosys, Pur

Infosys, Hyderabad



Sobha Lifestyle, Bangalore

residential



Sobha Malachite, Bangalore



Sobha Azalea, Bangalore

to ensure nothing less than the best, we do it ourselves



Sobha Concrete Block Division



Sobha Interiors Division



Sobha Metal & Glazing Division



Sobha Manufacturing Unit

vw.internationalcity.in

In-house expertise and infrastructure of Sobha Developers includes:

Design Studio:	Architecture, Structural and MEP
Factories:	Wood Working, Glazing & Metal works and Concrete Blocks
Training Academy:	Sobha Academy for technicians and skilled manpower
Project Management:	Centralised Planning and Execution, R&D and Value Engineering teams, etc.

development partners

CHINTELS Building the future. NOW

The Chintels group of companies has been active in the Delhi NCR real estate market since 1992.

The group creates high-end work spaces for some of the leading multinational companies.

Chintels catapulted to the top ten land owners in Delhi-Gurgaon and has now initiated its own development ventures.

QVC REALTY CO.

QVC Realty Co. is a Bangalore based real estate development company. Funded by IL&FS Investment Managers Ltd., it has various residential and commercial projects under development.

QVC brings immense professional expertise in Land Acquisition, Design & Construction, Finance, Marketing, Property Management, Legal and Technology.

welcome city

designed to perfection for the world citizens

Welcome to the lifestyle of the upper echelon of Delhi NCR. International City is located in the vicinity of IGI Airport, right next to the Northern Delhi to NH8 in Gurgaon.

> Situated in Gurgaon, right at the edge of Delhi, International City will be a perfect blend of cosmopolitan sophistication, magnificent space planning, top-notch amenities and flawless execution.

Brought to you by Sobha Developers in association with Chintels Group and QVC Realty Co.

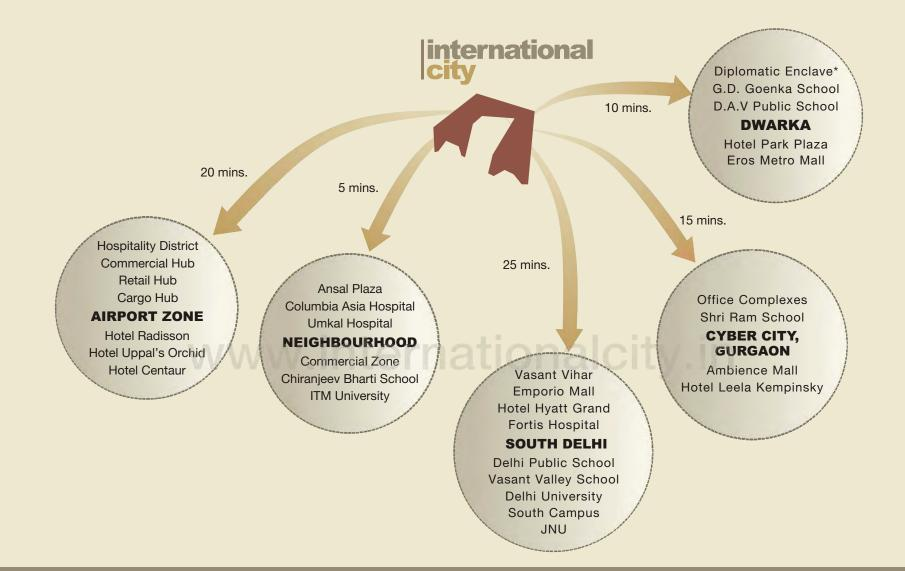
international city

lifestyle at the edge of delhi



The planned development along the Dwarka Expressway and the International Airport region will be a catalyst for the emergence of the new hub of modern living. Few of the initiatives under progress are:

- 150 METER WIDE EXPRESSWAY
 CONNECTING DWARKA, NH8 AND
 MANESAR
- AEROCITY, SPREAD ACROSS 70 ACRES AT IGI AIRPORT CONSISTING OF A HOSPITALITY HUB WITH OVER 3000 STAR HOTEL ROOMS, COMMERCIAL OFFICES & RETAIL SPACES
- NEW DIPLOMATIC ENCLAVE
 (A LA CHANAKYA PURI)
- A PROFESSIONAL GOLF COURSE (BY DDA, SECTOR 24, DWARKA)
- AMUSEMENT PARK AT SECTOR 20,
 DWARKA



international city is as close to airport as vasant vihar... just imagine!





MAIN ZUN

ON . OFF I



memories



arrival experience

The stimulating experience begins right from the moment you enter International City.

The architecture, the layout, the landscaping and the water features will leave you with absolute tranquility.

UPSCALE VILLA COMMUNITY LIVING SPREAD ACROSS 150 ACRES

- Super luxury villas and duplex villas development across the township with complete social infrastructure schools, healthcare & shopping centres
- Secured living with high quality maintenance by the Sobha Group
- Dedicated play zones and ample green spaces throughout the township
- A grand club house with five-star facilities and amenities

WORLD CLASS

- Well designed and landscaped roads with tree lined avenues, broad walkways with ramps for pedestrians, bikers, the elderly and the physically challenged
- Carefully designed infrastructure for hassle free living and dedicated service yards for easy maintenance
- Environment friendly township development sewage treatment plants, organic waste converters, rainwater harvesting pits, solar lighting
- 24 hour, auto switch, central power back up
- Provision for piped gas supply and fibre optic cabling

township at a glance

PRIVILEGE VILLA LIFE

- Inspired by straight line modern architecture with functional aesthetics
- Airy and naturally lit homes ensuring fresh living experience
- Front and rear gardens in each villa & duplex villa

TOP NOTCH SPECIFICATIONS

- Natural engineered stone and wooden flooring
- Double height dining and living spaces and spacious rooms with high ceilings
- Stone cladding and texture paint on exteriors
- Walk-in closet space in master bedrooms
- Double glazed French windows from floor to ceiling
- VRV air-conditioning
- Central water heating system
- Chromium plated single lever faucets and accessories of reputed make

international www.internationalcity











villas : 400 & 500 sq. yd.

Spread over G+2 and Basement

- Spacious rooms, convenient car parks, a private elevator, a study and a gymnasium
- Two expansive master bedrooms with the option of Jacuzzi and steam cubicles in the baths
- Ultra luxurious family & dining rooms with double height ceiling, overlooking the greens through over sized French windows
- Large terrace garden, front and rear lawns
- Two utility rooms for accommodating domestic help and for storage

GROUND FLOOR PLAN



w.internationalcit

FIRST FLOOR PLAN



SECOND FLOOR PLAN



w.internationalcit

BASEMENT PLAN



GROUND FLOOR PLAN



w.internationalcity



FIRST FLOOR PLAN

SECOND FLOOR PLAN



w.internationalcity

BASEMENT PLAN



villa specifications : 400 and 500 sq. yd.

RCC FRAMED STRUCTURE WITH CONCRETE MASONRY WALLS DESIGNED WITH SEISMIC CONSIDERATIONS.

STONE CLADDING / TEXTURE PAINT ON EXTERIORS.

LARGE SIZE DOUBLE GLAZED WINDOWS WITH GRANITE COPING ON WINDOW SILLS & PARAPET.

FULLY FITTED VRV AIR CONDITIONING.

24 HOUR POWER BACKUP.

HOT WATER SUPPLY TO ALL TOILETS & KITCHEN THROUGH CENTRALISED WATER HEATING SYSTEM.

PRESSURISED WATER SUPPLY SYSTEM.

PIPED GAS NETWORK PROVISION.

4 PERSON LIFT.

ΡΑΤΙΟ	
FLOORING	NATURAL / ENGINEERED STONE
WALLS & CEILING	PLASTIC EMULSION PAINT NTECHNATIONALCITY.IN
FOYER / LIVING / DI	NING / FAMILY / PASSAGE
FLOORING	SUPERIOR QUALITY NATURAL / ENGINEERED STONE / TILE FLOORING & SKIRTING
WALLS & CEILING	PLASTIC EMULSION PAINT
BEDROOMS	
FLOORING	SUPERIOR QUALITY NATURAL / ENGINEERED STONE / TILE / TIMBER LAMINATED FLOORING & SKIRTING
WALLS & CEILING	PLASTIC EMULSION PAINT IN ALL BEDROOMS
KITCHEN	
FLOORING	NATURAL / ENGINEERED STONE / TILE
WALLS	SUPERIOR QUALITY CERAMIC TILE DADO UPTO CEILING
FITTINGS & FIXTURES	CHROMIUM PLATED FITTINGS, EXHAUST FAN & HOT WATER SUPPLY
BALCONIES	
FLOORING	CERAMIC TILES & SKIRTING
PARAPET	GRANITE COPING

BATHROOMS	
WALLS	SUPERIOR QUALITY NATURAL / ENGINEERED STONE / TILE
FLOORING	SUPERIOR QUALITY NATURAL / ENGINEERED STONE / TILE FLOORING & SKIRTING
CEILING	FALSE CEILING / PLASTIC EMULSION PAINT
COUNTER	NATURAL / ENGINEERED STONE
FIXTURES	WASH BASIN COUNTER-TOP & BIDET IN MASTER BATHROOMS. SHOWER PARTITION WITH PANEL IN ALL OTHER BATHROOMS, OPTION OF STEAM CUBICLE AND JACUZZI IN BATH TUB IS ALSO AVAILABLE IN MASTER BATHROOMS
ACCESSORIES	EXHAUST FAN, TOWEL RAIL, TOILET PAPER HOLDER IN ALL TOILETS
FITTINGS	FITTINGS OF REPUTABLE MAKE

POWDER ROOM	
WALLS	SUPERIOR QUALITY NATURAL / ENGINEERED STONE / TILE
FLOORING	SUPERIOR QUALITY NATURAL / ENGINEERED STONE / TILE FLOORING & SKIRTING
COUNTER	NATURAL / ENGINEERED STONE
FITTINGS	FITTINGS OF REPUTABLE MAKE

GYMNASIUM WWW.Internationalcity.in

LAMINATED WOODEN FLOORING, PLASTIC EMULSION PAINT ON WALLS & CEILING

STUDY	
FLOORING	SUPERIOR QUALITY NATURAL / ENGINEERED STONE / TILE / WOODEN LAMINATED FLOORING & SKIRTING
WALLS & CEILING	PLASTIC EMULSION PAINT ON ALL WALLS
DOORS	
MAIN DOOR	60MM THICK, SHUTTER DOORS WITH MASONITE SKIN ON BOTH SIDES
BEDROOM DOORS	S HARDWOOD FRAME & ARCHITRAVE
TOILET DOORS	SHUTTERS WITH OUTSIDE MASONITE SKIN & INSIDE LAMINATE HARDWOOD FRAME & ARCHITRAVE
	SHUTTERS WITH OUTSIDE MASONITE SKIN & INSIDE LAMINATE HARDWOOD FRAME & ARCHITRAVE

LUMBER ROOM

CERAMIC TILE FLOORING & SKIRTING

PLASTIC EMULSION PAINT ON WALLS & CEILING

STAIRCASE

NATURAL / ENGINEERED STONE TREAD & RISERS

GLASS RAILING WITH SS / WOODEN HANDRAIL

UTILITY ROOMS (GF)

ROOMS	CERAMIC TILE FLOORING, PLASTIC EMULSION PAINT ON WALLS
ATTACHED TOILET	CERAMIC TILE FLOORING & WALL TILING WITH STANDARD SANITARY WARE & FITTINGS

TERRACE GARDENS

LANDSCAPED TERRACE GARDEN WITH TILE FLOORING

BASEMENT	www.internationalcity.in	
FLOORING	HIGH QUALITY VITRIFIED TILES	
WALLS & CEILING	PLASTIC EMULSION PAINT	

SECURITY

VIDEO DOOR PHONE, SECURED COMMUNITY WITH ACCESS CONTROL AT ENTRANCE EACH VILLA LINKED TO MAIN SECURITY VIA INTERCOM

*As applicable to the unit.

Disclaimer: Marble/ granite being natural materials have inherent characteristics of color and grain variations. Utility/ S. Room shall not be provided with air conditioning and double glass glazing for window. Specifications are indicative and are subject to change as decided by the Company or Competent Authority. Marginal variations may be necessary during construction. The brands of the equipments/ appliances are tentative and liable to change at the sole discretion of the Company. Applicant/ Allottee shall not have any right to raise objections in this regards. The plot sizes, areas and plans are subject to changes following final statutory approvals and detail design of services.



duplex villas: 600 & 692 sq. yd. unit a

Spread over Ground Floor and Basement

- Spacious and well ventilated four bedroom residence with two car parks
- All bedrooms provide a serene view of large, beautifully landscaped front and rear lawns through large French windows
- More than 500 sq ft of unobstructed basement area*
- Luxurious living spaces that overlook well manicured front lawn and courtyard ensuring ample natural light
- Dedicated green space attached to the kitchen that can be used as a private kitchen garden



duplex villas: 600 & 692 sq. yd. unit b

Spread over First & Second Floor

- Spacious and well ventilated four bedroom residence with two car parks
- One master bedroom with walkin closet spaces
- Ultra luxurious living & dining spaces that overlook well manicured terrace gardens ensuring ample natural light
- Well planned kitchen with convenient utility area
- Family lounge with access to private terrace

600 SQ. YD.: UNIT A

GROUND FLOOR PLAN

BASEMENT FLOOR PLAN





600 SQ. YD.: UNIT B

FIRST FLOOR PLAN

SECOND FLOOR PLAN





692 SQ. YD.: UNIT A

GROUND FLOOR PLAN



BASEMENT FLOOR PLAN



692 SQ. YD.: UNIT B

FIRST FLOOR PLAN



vw.internationalcity

SECOND FLOOR PLAN



villa specifications : 600 and 692 sq. yd.

RCC FRAMED STRUCTURE WITH CONCRETE MASONRY WALLS DESIGNED WITH SEISMIC CONSIDERATIONS. STONE CLADDING / TEXTURE PAINT ON EXTERIORS. LARGE SIZE DOUBLE GLAZED WINDOWS WITH GRANITE COPING ON WINDOW SILLS AND PARAPET. FULLY FITTED VRV AIR CONDITIONING. 24 HOUR POWER BACKUP. HOT WATER SUPPLY TO ALL TOILETS & KITCHEN THROUGH CENTRALISED WATER HEATING SYSTEM. PRESSURISED WATER SUPPLY SYSTEM.

PIPED GAS NETWORK PROVISION.

LIVING / DINING /	LIVING / DINING / FAMILY / PASSAGE	
FLOORING	SUPERIOR QUALITY NATURAL / ENGINEERED STONE FLOORING AND SKIRTING	
WALL & CEILING	PLASTIC EMULSION PAINT INTERNATIONALCITY.IN	
BEDROOMS		
FLOORING	SUPERIOR QUALITY NATURAL / ENGINEERED STONE / TIMBER LAMINATED FLOORING AND SKIRTING	
WALL & CEILING	PLASTIC EMULSION PAINT	
KITCHEN		
FLOORING	SUPERIOR QUALITY VITRIFIED TILES	

1 LOOTIING	
WALLS	SUPERIOR QUALITY CERAMIC WALL TILING FROM FLOOR TO CEILING
FITTINGS & FIXTURES	CHROMIUM PLATED FITTINGS, EXHAUST FAN & HOT WATER SUPPLY
UTILITY AREA	SUPERIOR QUALITY CERAMIC TILE FLOORING, SUPERIOR QUALITY CERAMIC WALL TILING UP TO FALSE CEILING & GRANITE COUNTER WITH SINK

BALCONIES	
FLOORING	SUPERIOR QUALITY ANTISKID CERAMIC TILE FLOORING AND SKIRTING
PARAPET / RAILING	GRANITE COPING / GLASS / SS

BATHROOMS / TOILETS

WALLS	MARBLE / GRANITE WALL TILING IN MASTER BATHROOM & SUPERIOR QUALITY CERAMIC WALL TILING UPTO FALSE CEILING IN OTHER BATHROOMS
CEILING	FALSE CEILING / PLASTIC EMULSION PAINT
FLOORING	MARBLE FLOORING IN MASTER BATHROOM & SUPERIOR QUALITY ANTISKID CERAMIC TILE FLOORING IN OTHER BATHROOMS
COUNTER	NATURAL / ENGINEERED STONE
FIXTURES	WASH BASIN COUNTER-TOP, SHOWER PARTITION WITH PANEL IN ALL BATHROOMS
ACCESSORIES	EXHAUST FAN, TOWEL RAIL, TOILET PAPER HOLDER IN ALL TOILETS
FITTINGS	FITTINGS OF REPUTED MAKE

DOORS

MAIN DOOR	TIMBER FRAME, TIMBER ARCHITRAVE & SHUTTER DOORS WITH MASONITE SKIN ON BOTH SIDES WITH 60 MM THICKNESS
BEDROOM DOORS	TIMBER FRAME, TIMBER ARCHITRAVE & SHUTTER DOORS WITH MASONITE SKIN ON BOTH SIDES
TOILET DOORS	SHUTTERS WITH OUTSIDE MASONITE & INSIDE LAMINATE TIMBER FRAME & ARCHITRAVE
EXTERNAL DOORS	SPECIALLY DESIGNED HEAVY-DUTY POWDER COATED ALUMINIUM EXTRUDED FRAMES
WINDOWS	HEAVY-DUTY POWDER COATED ALUMINIUM WINDOWS & VENTILATORS

STAIRCASE

INTERNAL STAIRCASE	SUPERIOR QUALITY NATURAL / ENGINEERED STONE TREADS AND RISERS
	GLASS WITH SS / WOODEN RAILING
EXTERNAL STAIRCASE	M.S STAIRCASE WITH GRANITE TREADS
(COMMON)	

UTILITY ROOM

FLOORING	SUPERIOR QUALITY CERAMIC TILE FLOORING AND SKIRTING
WALLS & CEILING	PLASTIC EMULSION PAINT FOR WALLS AND CEILING
TOILET	SUPERIOR QUALITY ANTISKID CERAMIC TILE FLOORING & SUPERIOR QUALITY CERAMIC WALL TILING UP TO FALSE CEILING. STANDARD SANITARYWARE AND FITTINGS

TERRACE

TERRACE GARDEN WITH TILE FLOORING

BASEMENT

FLOORINGHIGH QUALITY VITRIFIED TILESWALLS & CEILINGPLASTIC EMULSION PAINT

SECURITY

VIDEO DOOR PHONE, SECURED COMMUNITY WITH ACCESS CONTROL AT ENTRANCE EACH VILLA LINKED TO MAIN SECURITY VIA INTERCOM

CAR PARKING

2 OPEN CAR PARKS FOR EACH UNIT

LANDSCAPE

DESIGNER LANDSCAPING

www.internationalcity.in

*As applicable to the unit.

Disclaimer: Marble/ granite being natural materials have inherent characteristics of color and grain variations. Utility/ S. Room shall not be provided with air conditioning and double glass glazing for window. Specifications are indicative and are subject to change as decided by the Company or Competent Authority. Marginal variations may be necessary during construction. The brands of the equipments/ appliances are tentative and liable to change at the sole discretion of the Company. Applicant/ Allottee shall not have any right to raise objections in this regards. The plot sizes, areas and plans are subject to changes following final statutory approvals and detail design of services.



we will be glad to hear from you

CALL

91 124 485 5555 91 880 067 8866

TEXT

<SOBHA> to 57333

EMAIL

sales.ncr@sobha.com

Disclaimer: All plans, specifications, artistic renderings and images as shown in this brochure are only indicative and are subject to change as may be decided by the company or directed by any competent authority in the best interests of the development. Soft furnishing, furniture and gadgets do not form a part of the offering.



PASSION AT WORK

www.internationalcity.in

development partners

